## **Investor Conference Call**

### 17 September 2019 4:00pm – 5:00pm (Sydney time)

Dial-in number: 1300 254 410 International dial-in number: +61 3 8687 0634 Access code: 3013976







### Disclaimer

This presentation has been prepared for use in conjunction with a verbal presentation and should be read in that context. The information in this presentation is only intended for Australian residents. The purpose of this presentation is to provide information only and the content of the presentation does not purport to provide investment advice. We strongly suggest that investors read the Prospectuses and all available public information and consult a financial advisor prior to making any investment decision. The presentation does not take into account the investment objectives, financial situation or particular needs of any person and should not be used as the basis for making investment, financial or other decisions. The information is selective and may not be complete or accurate for your particular purposes and should not be construed as a recommendation to invest in Future Generation Australia (ASX: FGX) or Future Generation Global (ASX: FGG). The information provided in the presentation is given in good faith and is believed to be accurate at the time of compilation. Neither Future Generation Australia, Future Generation Global nor their directors or employees make any representation or warranty as to the accuracy, reliability, timeliness or completeness of the information. To the extent permissible by law, Future Generation Australia, Future Generation Global and their directors and employees disclaim all liability (whether arising in contract, tort, negligence or otherwise) for any error, omission, loss or damage (whether direct, indirect, consequential or otherwise). Neither Future Generation Australia, Future Generation Global nor their directors or employees guarantee or make any representation as to the performance of Future Generation Australia, Future Generation Global, the maintenance or repayment of capital, the price at which shares may trade or any particular rate of return.

## Investment and social returns





### **Investment returns**



<b>Portfolio</b> <b>performance</b> (six months to 30 June 2019)	Operating profit before tax (six months to 30 June 2019)	Fully franked dividends	Dividend dates
Future Generation Australia	Future Generation Australia	Future Generation Australia <b>2.4cps</b> <sup>2019 interim</sup> dividend	Ex-dividend <b>11 October 2019</b> Record date <b>14 October 2019</b>
Future Generation <b>+12.5%</b> Global	Future <b>\$12.4m</b> Generation Global	Future Generation Global <b>1.5cps</b> June 2019 dividend	Last election for DRP16 October 2019Payment date25 October 2019

## Social returns









**\$4.9m** 

2019 SOCIAL

INVESTMENT

Annualised management and performance fees and services forgone (as at 30 June 2019)

# **\$12.8m**

Total fees forgone since inception to 2019

\$54.0m

Investment portfolio (AS OF 31 AUGUST 2019)				0% management fees 0% performance fees		
Net tangible assets before tax	Gross assets		Perform (pa since s		14)	
125.59c	\$504.4m		9.4%			
Net tangible assets after tax and before tax on	Market capitalisation*		Volatility 7.5%	<b>y</b> **		
unrealised gains 125.18c	<b>\$439.0</b> m		S&P/ASX All Accumulatio			
Net tangible assets after tax	2019 annualised fully franked interim dividend		Fully fra dividenc		l	
123.07c	<b>4.8cps</b>		4.3%			
*Based on the 30 August 2019 share price of \$1.105 p **Volatility is measured by standard deviation.	er share and 397,295,489 shares on issue.				Since	
Performance at 31 August 2019	6 mths	Fin YTD	1 yr	3 yrs %pa	%pa (Sept-14)	
Future Generation Australia	7.9% 10	6.4%	3.2%	8.7%	9.4%	

9.3%

20.6%

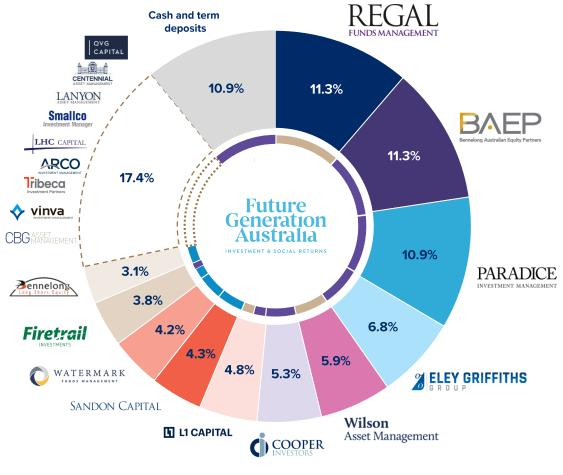
8.6%

11.1%

8.1%

#### Fund manager allocations





#### 17.4% fund manager breakdown

CBG Asset Management	2.5%	
LHC Capital	2.5%	
Vinva Investment Management	2.5%	
Tribeca Investment Partners	2.4%	
ARCO Investment Management	2.3%	

Centennial Asset Management	1.6%	
Smallco Investment Manager	1.5%	
QVG Capital	1.2%	
Lanyon Asset Management	0.9%	

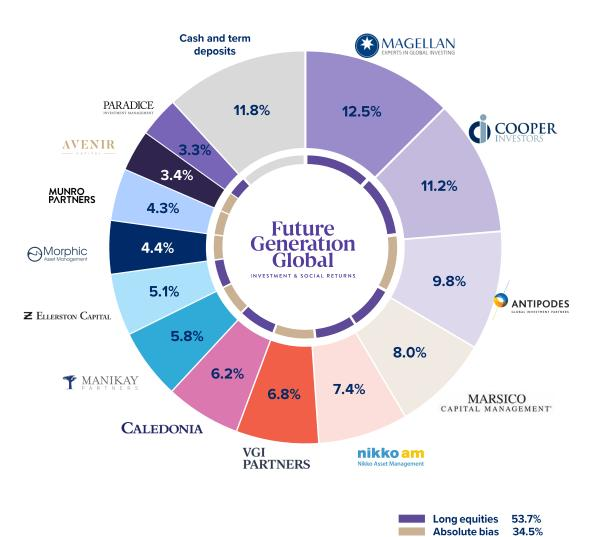
Long equities	<b>45.3</b> %
Absolute bias	31.4%
Market neutral	12.4%
Cash	<b>10.9</b> %

S&P/ASX All Ordinaries Accumulation Index

Investment portfolio (AS OF 31 AUGUST 2019)					
Gross asse		<b>Performance</b> (pa since Sept 2015)			
\$565.1	m	9.7	9.7%		
Market capitalisat	ion <sup>#</sup>	Vola	ntility*		
		8.4%			
<b>\$509.3m</b> MSCI AC World Index (AUD): 10.2%					
2019 fully dividend					
1.5cps	1.5cps		.0%		
per share and 391,791,594	shares on issue.			Since	
6	Fin	1	3 yrs	inception %pa	
mths	YTD	yr	%pa	(Sept-15)	
7.3%	14.5%	5.1%	12.7%	9.7%	
8.4%	19.1%	6.5% 13.3% 10.4%			
	Gross asse \$565.1 Market capitalisat \$509.3 2019 fully f dividend 1.5cps per share and 391,791,594 6 mths 7.3%	Gross assets \$565.1m Market capitalisation# \$509.3m 2019 fully franked dividend 1.5cps per share and 391,791,594 shares on issue. $\frac{6}{mths} \frac{Fin}{YTD}$ 7.3% 14.5%	Gross assetsPerf (pa si\$565.1m9.7Market capitalisation#9.7\$509.3m8.4 MSCIA\$509.3mESG (of the dividend1.5cps98per share and 391,791,594 shares on issue.98fFin yr1 yr7.3%14.5%5.1%	Gross assetsPerformance (pa since Sept 20)\$565.1m9.7%Market capitalisation#Volatility*\$509.3m8.4% MSCI AC World Index (AUD): 10.2%2019 fully franked dividendESG aware^* (of the portfolio)1.5cps98.0%erstare and 391,791,594 shares on issue.1Since and 391,791,594 shares on issue.1 <t< td=""></t<>	

#### Fund manager allocations





7

**11.8**%

Cash

Investment performance and index returns are before expenses, fees and taxes.


## Our pro bono fund managers







### **Our designated charities**



<b>Wilson</b> Asset Management	<b>⇒</b> JLT	CormSec 🔶	Steadfast STRENGTH WHEN YOU NEED IT	mertons coporte goernace specialists	BoardRoom Smart Business Solutions	PWN.
PITCHER PARTNERS	<b>compli space</b> make it work	Lonsec	EZE SOFTWARE	live <b>wire</b>	LOCKTON	

## **November 2019 Shareholder Presentations**



### Toowoomba Thursday 14 November

Burke & Wills Hotel 554 Ruthven Street, Toowoomba

Presentation: 12.15pm – 1.15pm

### Hobart Monday 25 November

Hotel Grand Chancellor 1 Davey Street, Hobart

Presentation: 12.15pm – 1.15pm Gold Coast Friday 15 November Sofitel Broadbeach

> Presentation: 12.15pm — 1.15pm

Perth

The Westin

Presentation:

12.15pm – 1.15pm

81 Surf Parade, Gold Coast

**Tuesday 26 November** 

480 Hay Street, Perth

Canberra Monday 18 November Hotel Realm 18 National Circuit, Canberra

Presentation: 12.15pm – 1.15pm

Adelaide Wednesday 27 November

Hilton Hotel 233 Victoria Square, Adelaide

Presentation: 12.15pm – 1.15pm 1 Martin Place, Sydney Presentation:

**Tuesday 19 November** 

Sydney

The Westin Sydney

12.15pm – 1.15pm

Melbourne Thursday 28 November

Grand Hyatt 123 Collins Street, Melbourne

Presentation: 12.15pm – 1.15pm Brisbane Thursday 21 November Hilton Hotel 190 Elizabeth Street, Brisbane

Presentation: 12.15pm – 1.15pm

> Register now

The Future Generation Investment Forum will be held in Melbourne on Thursday 28 November from 1:45pm - 3:15pm

**Register now** 

# Join more than 20,000 subscribers

futuregeninvest.com.au



Get in touch info@futuregeninvest.com.au (02) 9247 9202

