## **Investor Conference Call**

2 September 2020 2:00pm - 3:00pm (Sydney time)

Dial-in number: 1800 590 693

Access code: 687674

Join the webinar at this <u>link</u>







#### Disclaimer

This presentation has been prepared for use in conjunction with a verbal presentation and should be read in that context. The information in this presentation is only intended for Australian residents. The purpose of this presentation is to provide information only and the content of the presentation does not purport to provide investment advice. We strongly suggest that investors read the Prospectuses and all publicly available information and consult a financial advisor prior to making any investment decision. The presentation does not take into account the investment objectives, financial situation or particular needs of any person and should not be used as the basis for making investment, financial or other decisions. The information is selective and may not be complete or accurate for your particular purposes and should not be construed as a recommendation to invest in Future Generation Australia (ASX: FGX) or Future Generation Global (ASX: FGG). The information provided in the presentation is given in good faith and is believed to be accurate at the time of compilation. Neither Future Generation Australia, Future Generation Global nor their directors or employees make any representation or warranty as to the accuracy, reliability, timeliness or completeness of the information. To the extent permissible by law, Future Generation Australia, Future Generation Global and their directors and employees disclaim all liability (whether arising in contract, tort, negligence or otherwise) for any error, omission, loss or damage (whether direct, indirect, consequential or otherwise). Neither Future Generation Australia, Future Generation Global nor their directors or employees guarantee or make any representation as to the performance of Future Generation Australia, Future Generation Global, the maintenance or repayment of capital, the price at which shares may trade or any particular rate of return.

Future Generation Investment Company Limited (ASX: FGX)

ABN: 97 063 935 553

Future Generation Global Investment Company Limited (ASX: FGG)

ABN: 52 606 110 838

# Half year results



### Highlights

Investment portfolio outperformance\*

+3.3%

Fully franked interim dividend, an 8.3% increase on the prior year

## **2.6cps**

Investment to be delivered in October 2020 to highimpact charities focused on children and youth at risk

## Key dates for 2.6cps fully franked interim dividend

#### Dividend dates

Ex-dividend date	19 October 2020
Record date	20 October 2020
Last election date for DRP	22 October 2020
Payment date	30 October 2020

\$4.8m



 $<sup>\</sup>ensuremath{^{*}}$  Investment portfolio performance and Index returns are before expenses, fees and taxes.

# Half year results



## Highlights

Investment portfolio outperformance\*

+4.7%

Fully franked dividend, a 33.3% increase on the prior year

## **2.0cps**

Investment to be delivered in October 2020 to highimpact youth mental health focused charities

## Key dates for 2.0cps fully franked dividend

#### Dividend dates

Ex-dividend date	12 October 2020
Record date	13 October 2020
Last election date for DRP	15 October 2020
Payment date	23 October 2020

<sup>\*</sup>Investment portfolio performance and Index returns are before expenses, fees and taxes.





## **Social returns**





Future Generation Australia ASX: FGX

\$4.8m

2020 SOCIAL INVESTMENT

Future Generation Global ASX: FGG

\$5.7m


2020 SOCIAL INVESTMENT

Total fees forgone since inception to June 2020

\$63.1m

2020 annualised management fees, performance fees and services forgone

\$13.1m



## **Our designated charities**









































## Our pro bono service providers







**Future Generation** 

INVESTMENT & SOCIAL RETURNS


























# Our pro bono fund managers

























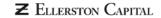










































#### Investment portfolio performance as at 31 July 2020

Net tangible assets before tax	Gross assets	Investment portfolio performance (pa since Sept 2014)
<b>117.77</b> c	<b>\$475.7</b> m	7.7%
Net tangible assets after tax and before tax on unrealised gains	Market capitalisation	Volatility <sup>^</sup>
117.55c	\$401.4m	<b>11.7%</b> S&P/ASX All Ordinaries Accumulation Index: 14.7%
Net tangible assets after tax	Annualised fully franked interim dividend yield	Dividends paid since inception (per share)
117.33c	5.2%	<b>22.1</b> c

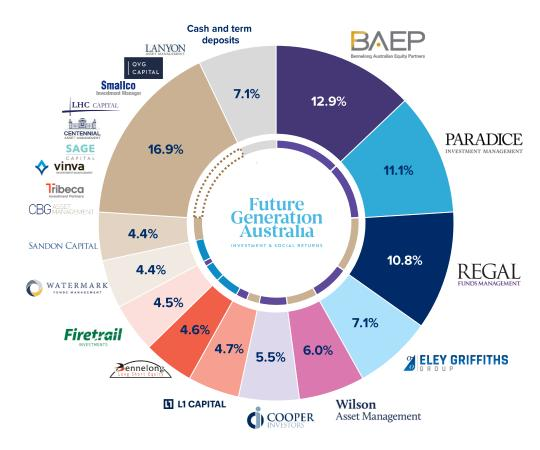
Based on the 31 July 2020 share price of \$1.005 per share and the annualised fully franked interim dividend of 5.2 cents per share. Future Generation Australia has 399,421,517 shares on issue. ^Volatility is measured by standard deviation.

Investment portfolio performance at 31 July 2020	1 mth	6 mths	Fin YTD	1 yr	3 yrs %pa	5 yrs	nception %pa (Sept-14)
Future Generation Australia	2.8%	-7.7%	-4.5%	-1.5%	7.0%	7.5%	7.7%
S&P/ASX All Ordinaries Accumulation Index	0.9%	-13.6%	-9.6%	-9.0%	5.7%	5.5%	5.5%
Outperformance	+1.9%	+5.9%	+5.1%	+7.5%	+1.3%	+2.0%	+2.2%

Investment performance and Index returns are before expenses, fees and taxes.

### **Fund manager allocations**

0% management fees 0% performance fees



#### 16.9% fund manager breakdown

**Since** 

CBG Asset Management	2.6%	
Tribeca Investment Partners	2.5%	
Vinva Investment Management	2.4%	
Sage Capital	2.1%	
Centennial Asset Management	1.8%	

LHC Capital	1.7%
Smallco Investment Manager	1.5%
QVG Capital	1.2%
Lanyon Asset Management	1,1%

#### Investment portfolio performance as at 31 July 2020

Net tangible assets before tax	Gross assets	Investment portfolio performance (pa since Sept 2015)
150.51c	\$596.9m	9.6%
Net tangible assets after tax and before tax on unrealised gains	Market capitalisation#	Volatility <sup>*</sup>
149.47c	\$476.8m	9.3% MSCI AC World Index (AUD): 10.7%
Net tangible assets after tax	2020 fully franked dividend	ESG aware (of the portfolio)
141.35c	2.0c	98.8%

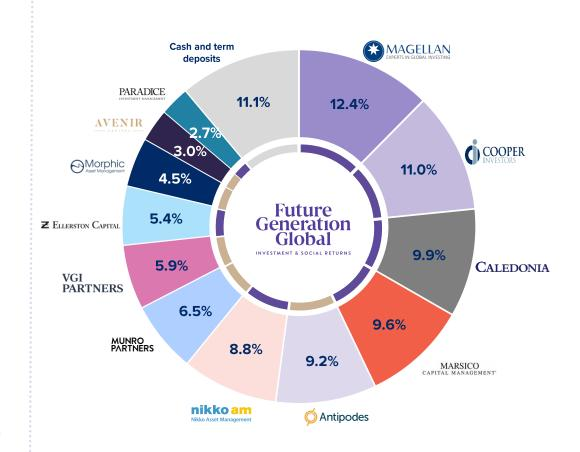
Based on the 31 July 2020 share price of \$1.215 per share and 392,455,012 shares on issue.

Since **Investment portfolio** inception Fin %pa performance 6 3 yrs **YTD** %pa (Sept-15) at 31 July 2020 mth mths yr Future Generation Global 2.5% -1.5% 2.9% 8.0% 13.1% 9.6% MSCI AC World Index (AUD) 1.5% -6.5% -3.0% 3.2% 11.0% 9.1% Outperformance +1.0% +5.0% +5.9% +4.8% +2.1% +0.5%

Investment performance and Index returns are before expenses, fees and taxes.

### **Fund manager allocations**

0% management fees 0% performance fees



<sup>\*</sup>Volatility is measured by standard deviation. ^Based on the 2019 Annual Report.





## **Mark Landau**

Joint Managing Director and

**Chief Investment Officer** 


**I** L1 CAPITAL

## **Nick Griffin**

**Founding Partner and Chief** 

**Investment Officer** 

MUNRO PARTNERS









futuregeninvest.com.au







**Get in touch** 

info@futuregeninvest.com.au

(02) 9247 9202





